Child's Name:	

### **Lesson Passage—Genesis 1:29-30**

<sup>29</sup> Then God said, "I give you every seedbearing plant on the face of the whole earth and every tree that has fruit with seed in it. They will be yours for food. <sup>30</sup> And to all the beasts of the earth and all the birds of the air and all the creatures that move on the ground—everything that has the breath of life in it—I give every green plant for food." And it was so.

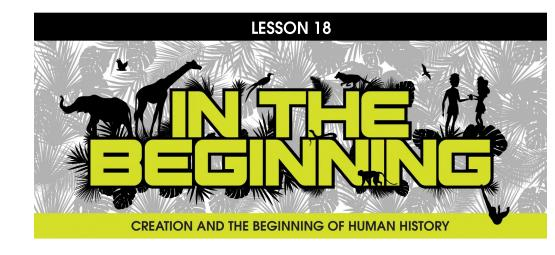
Through God's word we discover what is right and true.

Then we live it out in all we say and do.



Copyright 1999, 2008, 2018, 2021 ULTIMATE OUTCOMES ultimateoutcomes.org
Scripture taken from the Holy Bible, New International Version
Copyright 1973, 1978, 1984 by International Bible Society Used by permission of Zondervan. All rights reserved.

LOWER ELEMENTARY LEVEL 3 HOME JOURNAL



#### THIS WEEK'S BIG QUESTION

# What does God provide for all living things?

#### **MEMORY VERSE**

## Psalm 145:15-16

15The eyes of all look to you, and you give them their food at the proper time. 16(You open your hand and satisfy the desires of every living thing.)

#### **Level 3—Parent Notes:**

- <u>Daily Reading</u>: Depending on the age and ability of the child, or parent preference, the child may do the work in this journal independently or read with and dictate an answer to the parent. After reading the day's rhyme and the Bible verse, the child should draw a picture that relates to that day's reading and answer the question at the bottom of the page. Have the child answer questions about the day's reading from the <u>Daily Reading</u> <u>Questions</u> at the back of the booklet. Personal ideas and additional questions from the parent can also be included.
- Lesson Verse: The lesson verse which answers the week's big question should be practiced daily. One way to do this is to black out words in the verse each day and say the verse inserting the correct word. By the end of the week the whole verse would be blacked out and recited by memory. Depending on the age and/or ability of the child, either the whole verse or the part of the verse between brackets on the cover can be memorized.
- Concluding Lesson: The parent should discuss with the child the Thinking it Through questions: What important truth did you learn this week? How can you apply that truth in your life? After discussing the questions the child should write down (or dictate to the parent) the answers and a prayer at the end of the booklet. The child can then complete the other activities.
- <u>Completion</u>: If the student brings this booklet back to the teacher on Sunday, with each day's work completed and the lesson verse memorized, the student will receive acknowledgement of a job well done.
- Way to go, parents! Your faithfulness in teaching your children
  the deed and statutes of the Lord isn't always easy, but it honors
  God and will have an eternal impact. Keep up the good work!
  Remember Galatians 6:9, Let us not become weary in doing good,
  for at the proper time we will reap a harvest if we do not give up.

# **Thinking It Through**

The important truth I learned this week is:
I can apply that truth by:
My prayer to God is:

#### **Daily Reading Questions**

<u>Day 1</u>: What did God design our bodies to do? What do we have to do to keep our bodies healthy?

<u>Day 2</u>: Why should we eat fruits and vegetables? Give some examples of different colored fruit to eat. Give some examples of different colored vegetables to eat.

<u>Day 3</u>: What foods are carbohydrates? What do they do for our bodies?

<u>Day 4</u>: What are purple foods? What are blue foods? Why are they important to eat? What does milk do for your body?

<u>Day 5</u>: What are junk foods? Why shouldn't we eat very much junk food?

<u>Day 6</u>: From whom does all food come? Why?

#### **Concluding Lesson**


<u>Review</u>: What do we have to do to keep our bodies healthy? What are the different types of food we should eat?

<u>Prayer</u>: Thank God for the wonderful way he designed your body and all the good food he has given you to eat. Pray that you would honor him by taking care of your body and eating what is good.

Application: Make a dinner following a rainbow plate.

<u>Thinking It Through</u>: Have the child write or dictate what important truth was learned from the lesson, how he/she can apply that truth, and a prayer to God.

# #18 What does God provide for all living things?



God provides everything needed for life.

#### Day 1 Draw a picture of a rainbow.

God gave us each a body,
designed so it will grow.

And what is good to feed it,
is something we should know.

The rainbow can remind us
of the food to eat each day

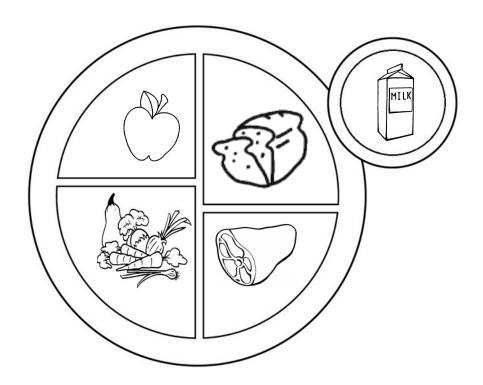
So we stay strong and healthy,
growing in God's way.

What	does	the	verse	mea	in?		

<u>Psalm 104:14-15</u>: <sup>14</sup> He makes grass grow for the cattle, and plants for man to cultivate— bringing forth food from the earth: <sup>15</sup> wine that gladdens the heart of man, oil to make his face shine, and bread that sustains his heart.

#### Day 6 Color in the rainbow plate.

The rainbow should remind us
of the food to eat each day
So we stay strong and healthy,
growing in God's way.
We thank you God for giving us
so much that's good to eat.
The rainbow foods at every meal
are really quite a treat.



Psalm 145:15-16: 15 The eyes of all look to you, and you give them their food at the proper time. 16 You open your hand and satisfy the desires of every living thing.

#### Day 5 Draw a picture of some junk food.

From food we gain our energy and we thank God for that.
But eating junk and too much food can cause us to grow fat.
Junk foods are those that aren't so good for us to eat a lot.
They weaken us and sap our strength and cause our teeth to rot.

What	does	the	verse	meai	n?		

#### Day 2 Draw a picture of some fruit and vegetables.

Greens are the colored vegetables, which do our bodies good.
And when we eat a lot of them we grow the way we should.
Reds are the fruit we need to eat, a variety each day.
They fuel us on the go and healthy help us stay.


Genesis 1:29: <sup>29</sup> Then God said, "I give you every seedbearing plant on the face of the whole earth and every tree that has fruit with seed in it. They will be yours for food.

#### Day 3 Draw a picture of your favorite carbohydrates.

Carbohydrates are the yellow:
 most come from seeds called grain.
Some grains are ground and baked,
 some are boiled and served plain.
Carbohydrates make up many foods,
 like tortillas, bread and rice.
They give us energy to live,
 without which life's not nice.

Day 4	Draw a picture of some proteins and milk products.
-------	--

Purples are the eggs and fish, beans and also meat.

Not too much of them, just a little we should eat.

Blue is the milk which we should drink, and yogurt, butter, cheese,

Making strong our teeth and bones, our bodies sure need these.

-

Isaiah 55:2: <sup>2</sup> Why spend money on what is not bread, and

your labor on what does not satisfy? Listen, listen to me, and eat what is good, and your soul will delight in the rich-

est of fare.

 $\frac{\text{Genesis 9:3}}{\text{for you. Just as I gave you the green plants, I now give you everything.}}$ 

What does the verse mean?