Child's Name:	

<u>Lesson Passage—Genesis 1:11-12</u>

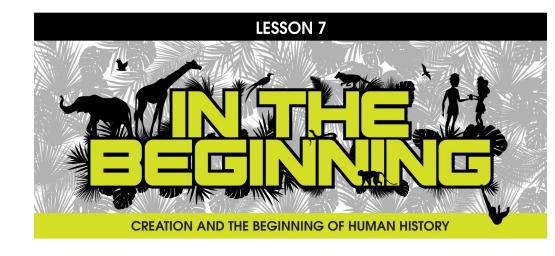
11 Then God said, "Let the earth bring forth grass, the herb that yields seed, and the fruit tree that yields fruit according to its kind, whose seed is in itself, on the earth"; and it was so. 12 And the earth brought forth grass, the herb that yields seed according to its kind, and the tree that yields fruit, whose seed is in itself according to its kind. And God saw that it was good.

Through God's word we discover what is right and true.

Then we live it out in all we say and do.



EARLY CHILDHOOD LEVEL 2 HOME JOURNAL



THIS WEEK'S BIG QUESTION

What does being rooted in the Lord do for us?

LESSON RHYME

P—P—Plants
Stem , branch, leaf and root
P—P—Plants
Flower, seeds and fruit

Level 2—Parent Notes:

- **Daily Reading:** Read the entire booklet to the child. Go back to the appropriate day, reread the content and have the child answer questions about it from the Daily Reading Questions at the back of the booklet. Include personal ideas and additional questions. Read and discuss the daily Bible verse if appropriate for the child. Have the child draw a picture related to the content.
- **Lesson Rhyme**: Read the **Lesson Rhyme** on the next page, saying the sound of the letter instead of its name. Point to each word as you read it. Discuss the meaning of the rhyme. Have the child trace the letter with a finger and say its sound. Practice with the child the signs that go along with the Lesson Rhyme (included below). Review and repeat the rhyme every day.
- Concluding Lesson: Complete the activities under Concluding **Lesson** at the back of the book
- Completion: If the student brings this booklet back to the teacher on Sunday, with each day's work completed and the lesson rhyme memorized, the student will receive acknowledgement of a job well done.
- Way to go, parents! Your faithfulness in teaching your children the deed and statutes of the Lord isn't always easy, but it honors God and will have an eternal impact. Keep up the good work! Remember Galatians 6:9, And let us not grow weary while doing good, for in due season we shall reap if we do not lose heart.

Lesson Rhyme Signs

P—P Make sign of "P"

Plants Right hand inside left fist, right pushes up

and fingers spread out

Stem, Right arm straight up, index finger up, Branch,

Same as stem but left hand moves over

index finger and out

Leaf and Same as stem but left hand waves in front Left arm horizontal right hand down over, Root

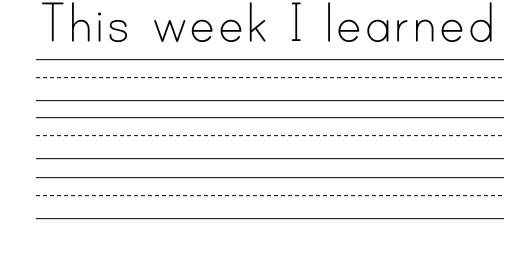
finaers spread apart

P—P—Plants Same as above

Flower, Cup right hand and rotate in front of nose seeds Point fingers of right hand down & rub together

like dropping a seed

and fruit Cup right hand and rotate in front of nose



Daily Reading Questions

<u>Day 1</u>: Where did plants come from? What do plants need to live? How are plants different from one another? What do all plants have that are the same?

<u>Day 2</u>: What do roots do for a plant? What does it mean to reproduce? How do plants reproduce?

<u>Day 3</u>: What do a stem, stalk or trunk do for a plant? What is the difference between them?

<u>Day 4</u>: What do leaves do for a plant? How do leaves make food for the plant?

<u>Day 5</u>: What do plants grow from? What does a seed determine? Inside of what do a lot of seeds develop?

<u>Day 6</u>: Why did God say plants were good? What do plants do for animals?

Concluding Lesson

Review: Where did plants come from? What do plants need to live? What do roots do for a plant? What do a stem, stalk or trunk do for a plant? What do leaves do for a plant? Why did God say plants were good? What do plants do for animals?


<u>Prayer</u>: Thank god for his amazing creation, that he created everything plants would need and then created plants. Thank him for his wisdom and for creating and taking card of the earth.

Application: Grow a plant

- 1. Crumple a paper towel into the bottom of a clear plastic disposable cup. Soak the towel with water and place a bean seed on top.
- 2. Keep the paper towel moist and put the cup in a warm place.
- 3. Observe the bean daily and from the time it begins to sprout draw pictures of its development.

<u>Dictation</u>: Have the child dictate what important truth was learned from the lesson. Have the child repeat back the dictation, trace over the letters and draw a picture to go with it.

#7 What does being rooted in the Lord do for us?



P—P—Plants
Stem , branch, leaf and root
P—P—Plants
Flower, seeds and fruit

Day 1 Draw a picture of the different types of plants.

God created plants,
they need sunlight, water, air.
Food they make themselves
and clothes they do not wear.
Each and every plant
has a different name.
But each and every plant
has parts that are the same.

Genesis 1:11: ¹¹ Then God said, "Let the earth bring forth grass, the herb *that* yields seed, *and* the fruit tree *that* yields fruit according to its kind, whose seed *is* in itself, on the earth"; and it was so.

Day 6 Draw a picture of the sun and some plants.

When God created plants,
he said that they were good,
Producing food and oxygen
just the way they should.
Plants make food from sunlight,
growing in its heat.
And plants become the food,
which animals then eat.

Genesis 1:29-30: 29 And God said, "See, I have given you every herb that yields seed which is on the face of all the earth, and every tree whose fruit yields seed; to you it shall be for food. 30 Also, to every beast of the earth, to every bird of the air, and to every thing that creeps on the earth, in which there is life, I have given every green herb for food"; and it was so.

Day 5 Draw a picture of a seed inside a piece of fruit.

Most plants grow up from seeds, each from its own kind.

The type of seed determines the plant that you will find.

Some seeds develop inside fruit that from a blossom grow.

How it all does happen, only God does fully know.

Genesis 1:12: 12 And the earth brought forth grass, the herb *that* yields seed according to its kind, and the tree *that* yields fruit, whose seed *is* in itself according to its kind. And God saw that *it was* good.

Day 2 Draw a picture of the different types of roots.

Roots are the part that anchors
a plant down in the ground.

There are tap roots, there are fine roots,
spreading all around.

From the ground roots take up
the water a plant needs.

So a plant can live and grow,
reproducing by its seeds.

As plants root in the ground,
In Christ we are to grow,

Gaining what we need for life
so God's love we do show.

<u>Psalm 1:1-3</u>: ¹Blessed *is* the man Who walks not in the counsel of the ungodly, Nor stands in the path of sinners, Nor sits in the seat of the scornful; ²But his delight *is* in the law of the LORD, And in His law he meditates day and night. ³He shall be like a tree Planted by the rivers of water, That brings forth its fruit in its season, Whose leaf also shall not wither; And whatever he does shall prosper.

Day 3 Draw a picture of a tree and a plant.

Stems or stalks support the plant,
in a tree they're called a trunk.
Stems can be quite skinny,
while a trunk can be a hunk.
Up the stem through little tubes,
water it does flow,
Enabling each plant
to function and to grow.

alm 92:12-14: ¹² The righteous shall flourish like a palm tree, He shall grow like a cedar in Lebanon. ¹³ Those who are planted in the house of the LORD Shall flourish in the courts of our God. ¹⁴ They shall still bear fruit in old age; They shall be fresh and flourishing,

Day 4 Draw a picture of a plant with lots of leaves.

Every plant has leaves, absorbing air to live. Leaves take in the C-O-2, then oxygen they give. Leaves are living factories, making food from light. So plants would never thrive, if it were always night.

<u>Psalm 52:8</u>: ⁸ But I *am* like a green olive tree in the house of God; I trust in the mercy of God forever and ever.