<u>Lesson Passage—Job 28:20,23-28</u>

²⁰ "From where then does wisdom come? And where is the place of understanding?

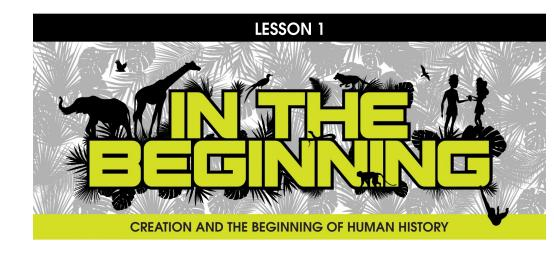
²³ God understands its way, And He knows its place. ²⁴ For He looks to the ends of the earth, And sees under the whole heavens. ²⁵ To establish a weight for the wind, And apportion the waters by measure. ²⁶ When He made a law for the rain. And a path for the thunderbolt, ²⁷ Then He saw ©wisdom and declared it: He prepared it, indeed, He searched it out. ²⁸ And to man He said. 'Behold, the fear of the Lord, that is wisdom, And to depart from evil is understanding.' "



Copyright 1999, 2008, 2018, 2021 ULTIMATE OUTCOMES ultimateoutcomes.org Scripture taken from the New King James Version ®. Copyright © 1982 by Thomas Nelson, Inc.

Used by permission. All rights reserved.

EARLY CHILDHOOD LEVEL 2 **HOME JOURNAL**



THIS WEEK'S BIG QUESTION

How do we become wise?

LESSON RHYME

I—I—Iearn To know all that's true I—I—Iearn To be right in what we do

Level 2—Parent Notes:

- <u>Daily Reading</u>: Read the entire booklet to the child. Go back
 to the appropriate day, reread the content and have the child
 answer questions about it from the <u>Daily Reading Questions</u> at
 the back of the booklet. Include personal ideas and additional
 questions. Read and discuss the daily Bible verse if appropriate
 for the child. Have the child draw a picture related to the content.
- <u>Lesson Rhyme</u>: Read the Lesson Rhyme on the next page, saying the sound of the letter instead of its name. Point to each word as you read it. Discuss the meaning of the rhyme. Have the child trace the letter with a finger and say its sound. Practice with the child the signs that go along with the Lesson Rhyme (included below). Review and repeat the rhyme every day.
- <u>Concluding Lesson</u>: Complete the activities under <u>Concluding Lesson</u> at the back of the book.
- Completion: If the student brings this booklet back to the teacher on Sunday, with each day's work completed and the lesson rhyme memorized, the student will receive acknowledgement of a job well done.
- Way to go, parents! Your faithfulness in teaching your children
 the deed and statutes of the Lord isn't always easy, but it
 honors God and will have an eternal impact. Keep up the good
 work! Remember Galatians 6:9, And let us not grow weary while
 doing good, for in due season we shall reap if we do not lose
 heart.

Lesson Rhyme Signs

L—L Make sign of "L"


Learn Touch "L" to forehead

To know all Touch 1st two fingers of each hand to temples

That's true R index finger to lips, move & point out

L—L—Learn Same as above
To be right Thumbs up sign

in what we do Cup hands down in front, move to side



This	week	<u> </u>	earn	ed


Daily Reading Questions

- <u>Day 1</u>: Why does God know how things work? What does it mean to be wise? How do we become wise?
- <u>Day 2</u>: What does wisdom come from? What do we have to do to gain wisdom?
- <u>Day 3</u>: What do we learn from examining God's creation?
 What do we learn from studying God's commands? What does it mean to submit? Why should we submit to God?
- <u>Day 4</u>: What will we do we do if we love God? Why do we have to think about God's truth?
- <u>Day 5</u>: Where do our actions come from? What do we have to hold on to in order to do what is right? Why?
- <u>Day 6</u>: What is God's truth in us like? What does it mean to bear fruit? What is the fruit we bear?

Concluding Lesson

- <u>Review</u>: Why does God know how things work? What does it mean to be wise? How do we become wise? What do we learn from examining God's creation? What do we learn from studying God's commands? Where do our actions come from? What do we have to hold on to in order to do what is right? Why?
- <u>Prayer</u>: Thank God for giving us the Bible so we can learn about him and what is true. Thank God that he shows us in the Bible the way to wisdom and how to live a good life that bears good fruit.
- Application: Share a truth of God from the Bible that you think about and that helps you do what is right.
- <u>Dictation</u>: Have the child dictate what important truth was learned from the lesson. Have the child repeat back the dictation, trace over the letters and draw a picture to go with it.

#1 What can we learn from the Bible?



L—L—Learn
To know all that's true
L—L—Learn
To be right in what we do

Day 1 Draw a picture of a Bible.

The Bible is God's story.

It tells us what is true.

And when we read and study

it we know what's right to do.

Our lives will go quite well

if we do what God does say,

And so the Bible we should read

each and every day.

Isaiah 40:28: ²⁸ Have you not known? Have you not heard? The everlasting God, the LORD, The Creator of the ends of the earth, Neither faints nor is weary. His understanding is unsearchable.

Day 6 Draw a picture of a treasure chest.

The Bible is a treasure,
more valuable than gold,
And we gain treasure also
if we follow what we're told.
So be sure to read the Bible
and learn from history past.
Follow what is right and true
and with God walk steadfast.

<u>Colossians 1:9-10</u>: ⁹ For this reason we also, since the day we heard it, do not cease to pray for you, and to ask that you may be filled with the knowledge of His will in all wisdom and spiritual understanding; ¹⁰ that you may walk worthy of the Lord, fully pleasing *Him,* being fruitful in every good work and increasing in the knowledge of God;

Day 5 Draw a picture of a path leading to a Bible.

In the Bible God lays out
the path on which to go.
The way to live life rightly,
he wants us all to know.
The problem is that people
tend to follow what is bad.
Reading through the Bible,
we learn what makes God glad.

Colossians 3:16: ¹⁶ Let the word of Christ dwell in you richly in all wisdom, teaching and admonishing one another in psalms and hymns and spiritual songs, singing with grace in your hearts to the Lord.

Day 2 Draw a picture of the earth and sun.

The Bible tells us of the things our mighty God has done.

It speaks of his creation, how he made the earth and sun.

God made man in his image to reflect on earth his love.

And the Bible says to fear God as he watches from above.

Job 28:20,23: ²⁰ "From where then does wisdom come? And where *is* the place of understanding? ²³ God understands its way, And He knows its place.

Day 3 Draw a picture of a person from the Bible.

The Bible tells of people
who lived very long ago.

How they followed God
is something we should know.

It tells lots of stories
of men and wrong they've done.

So we understand why God
had to send to earth his Son.

Job 9:9-10:9 He made the Bear, Orion, and the Pleiades, And the chambers of the south; 10 He does great things past finding out, Yes, wonders without number.

Day 4 Draw a picture of Jesus.

The Bible tells us of the things
that Jesus did and said.

It is the way the Gospel
around the world has spread.

And of the Holy Spirit,
the Bible teaches too.

Because the Holy Spirit
shows us what's right to do.

Psalm 119:9-10: 9 How can a young man cleanse his way? By taking heed according to Your word. With my whole heart I have sought You; Oh, let me not wander from Your commandments!